

Global Network

Headquarters

DMG MORI Tokyo Digital Innovation Center 3-1-4, Edagawa, Koto-ku, Tokyo, 135-0051, Japan Tel. +81-3-6632-7910 Fax. +81-3-6632-7915

Nagoya Office

2-35-16, Meieki, Nakamura-ku Nagoya-shi, Aichi, 450-0002, Japan Tel. +81-52-587-1853 Fax. +81-52-587-1854

West Japan Office

119 Mitsuiseimeikoubesannomiya Bld.9F, Itomachi, Chuo-ku Kobe-shi, Hyogo, 650-0032, Japan Tel. +81-78-392-0127 Fax. +81-78-392-0128

Saki Shanghai Co., Ltd.

Room 113, 1st floor, 16 Bldg No.481 Guiping Road, Xuhui District, Shanghai 200233, China Tel. +86-21-6282-2266 Fax. +86-21-5230-5002

Saki (Shanghai) Co., Ltd. Shenzhen Office

Room 1308, Tian'an International Building A No. 3012, South Ren Min Road Luo Hu District, Shenzhen 518005, China Tel. +86-755-2583-8315 Fax. +86-755-2583-8317

Saki Corporation Korea Representative Office

12, Iljik-ro 106beon-gil, Manan-gu, Anyangsi, Gyeonggi-do, Republic of Korea 13901 TEL:+82-31-361-5621 FAX:+82-31-361-5628

Saki Asia Pacific Pte, Ltd.

2 Ang Mo Kio St. 64 #03-09A Econ Industrial Building 569084, Singapore Tel. +65-6483-9330 Fax. +65-6853-5730

Saki Asia Pacific (Thailand) Co., Ltd.

200 Moo 4, Jasmine International Tower, 14th floor, unit 1403B, Chaengwattana Road, T. Pakket, A. Pakket, Nonthaburi 11120, Thailand Tel. +66-2-100-3480 Fax. +66-2-100-3460

Saki Europe GmbH

Landsberger Strasse 183, D-80687 Munich, Germany Tel. +49-89-309-04-69-0 Fax. +49-89-309-04-69-99

Saki Europe, Czech Office Severni 274, 252 25 Jinocany, Czech Republic Tel. +420-311-36-37-36 Fax. +420-311-36-37-37

Saki America, Inc. 47338 Fremont Blvd. Fremont, CA 94538, U.S.A Tel. +1-510-623-7254

Service Sites

- · Tianjin, China · Dalian, China
- · Kuala Lumpur, Malaysia
- · Jakarta, Indonesia
- · Charlotte, U.S.A
- Guadalajara, Mexico
- Monterrey, Mexico
- · Tijuana, Mexico
- · Chihuahua, Mexico
- · São Paulo, Brazil
- · Manaus, Brazil



3Si Series

SAKI's 3D SPI Series is designed for the Smart Factory Connection



SdK Saki Corporation

Headquarters

DMG MORI Tokyo Digital Innovation Center 3-1-4, Edagawa, Koto-ku, Tokyo, 135-0051, Japan TEL: +81-3-6632-7910 FAX: +81-3-6632-7915

E-mail:sakicorp@sakicorp.com

Global Network http://www.sakiglobal.com

Published May 2018. Specifications contained in this brochure are subject to change without notice. ©2018 Saki Corporation. All Rights Reserved.

[SI3906DB1-01E]

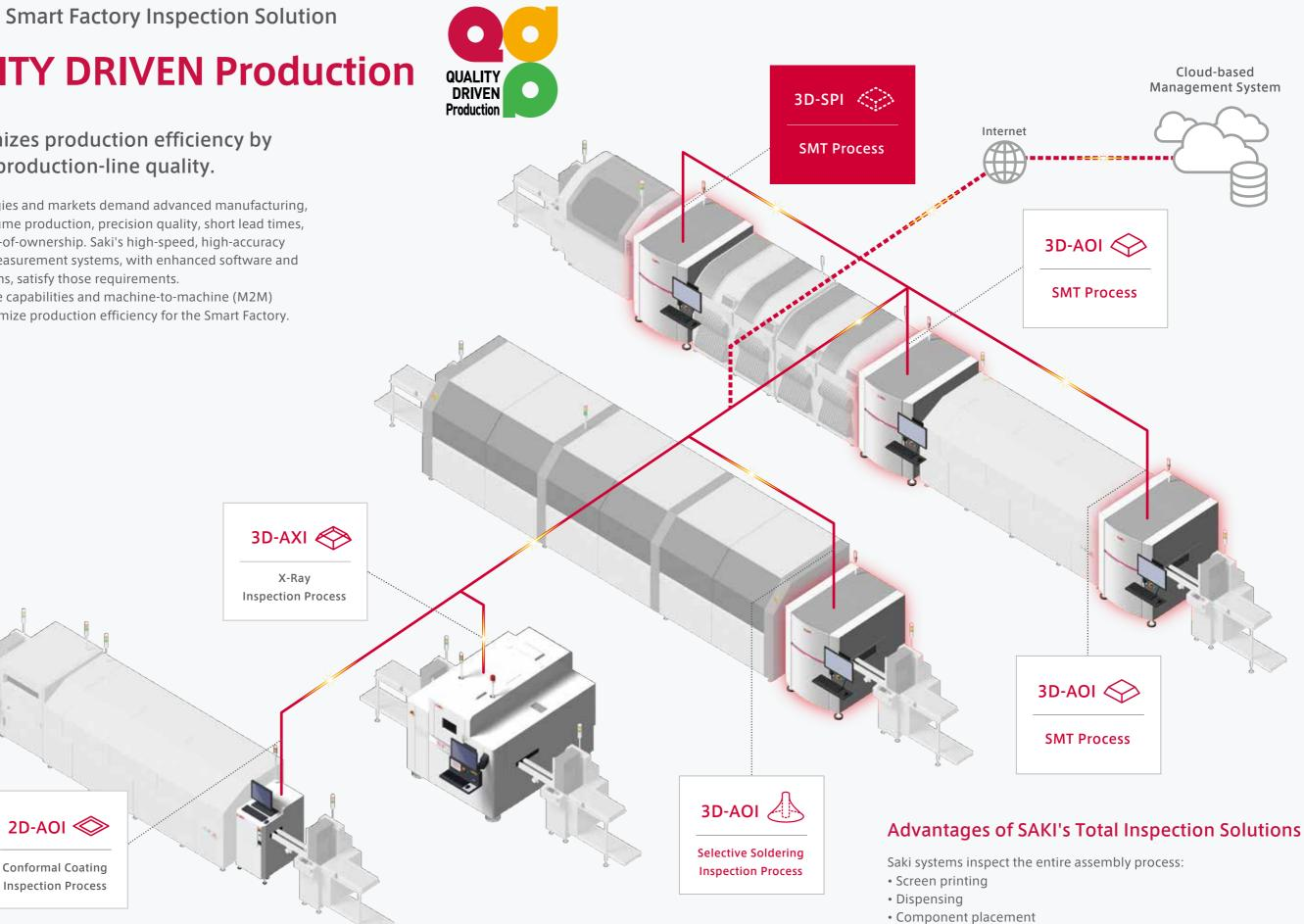


Saki's Total Smart Factory Inspection Solution

QUALITY DRIVEN Production

SAKI maximizes production efficiency by improving production-line quality.

Today's technologies and markets demand advanced manufacturing, high-mix low-volume production, precision quality, short lead times, and low total cost-of-ownership. Saki's high-speed, high-accuracy inspection and measurement systems, with enhanced software and hardware platforms, satisfy those requirements. Saki's data capture capabilities and machine-to-machine (M2M) connectivity maximize production efficiency for the Smart Factory.



Reflow

 Selective soldering Conformal coating

QUALITY DRIVEN Production

Quality First



Saki

SAKI's 3D-SPI systems enable increased production efficiency of the entire line with remarkable speed, as well as increased product and performance quality and takttime control.

Benefits provided with Saki's 3D-SPI series



Productivity

Using SAKI's 3D-SPI and 3D-AOI systems together further increases line guality and enhances productivity. Saki combines proprietary hardware and software to produce stable, highly accurate 3D-SPI and 3D-AOI systems that improve production and maximize process efficiency and product quality.

Key Factor 1

Advanced Hardware Features

Machine Stability and Accuracy

- Same rigid gantry structure as Saki's 3D-AOI
- Self-diagnostic functions
- Rigid gantry structure and dual motor-drive system
- High resolution linear scale for accurate positioning

Costs

Speed

- Increased conveyor speed
- CoaXPress camera for faster inspection & measurement process

Flexible Configurations for Diverse Requirements

- Simultaneous 2D and 3D inspection of the entire board
- Scalable optical resolutions of 7µm, 12µm, and 18µm
- Flexible gantry for M/L/XL PCBA sizes and dual lanes



Programming • One common platform supports 3D-SPI, 3D-AOI, and 3D-AXI

Key Factor 2

Saki Self-Programming (SSP) Software

Speed

• Newly developed high-speed mode increases measurement and inspection speed by about 190%

Advanced Software Features

- Measurement and Inspection/SPC Function
- Warpage adjustment
- Coplanarity inspection
- SPC function


Verification

- History Management System for data logging and history
- Golden & Silver Sample Check Function for process verification



Feed-back from SPI to Printer

Stand-alone Systems







Key Factor 3

Applied Technology

SPI

AOI

Machine-to-Machine Systems

- Feed-forward from SPI to Pick-and-Place
- Feed-back from AOI to Pick-and-Place
- RMS remotely manages multiple BF2-Monitors with one PC
- MPV lets operators see every inspection result in real time

Applied Technology SAKI Technology for M2M Communication

Key Factor 1

Advanced Hardware Features

Proprietary hardware provides faster measurement and inspection and accurate measurements

- Saki's machines are built with hardware that's made to last.
- A closed-loop, dual servo motor-drive system, highresolution linear scale, and rigid gantry structure provide unsurpassed accuracy and repeatability for absolute measurements.
- An optimized conveyor system, driven by step motors, enables fast PCBA loading and unloading.
- Both the 3D-AOI and 3D-SPI systems have the same rigid gantry structure that offers high accuracy.

Self-diagnostic System

Saki's predictive and preventive maintenance management system assures stable machine conditions and repeatable, consistent performance. Every key component is monitored along with system conditions, and a detailed diagnostic log is recorded. The optimized preventive maintenance plan reduces maintenance time, machine down-time, manpower, and costs.



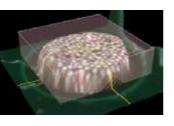
Simultaneous 2D and 3D inspections over the entire board

• 3D-SPI uses both 2D and 3D images for inspection.



Optical Unit


- Three camera resolution levels -7μ m, 12 μ m, 18 μ m— are available to match application requirements.
- Multi-frequency digital projectors (12um & 18um-Two, 7um-Four) provide accurate 3D measurements for high-quality images and quantitatively detect solder printing failures.
- Enhanced 2D and 3D calibration uses multiple calibration height targets for positive and negative heights to guarantee height measurement accuracy.



Remarkable Speed

Equipped with newly developed technologies and features

- Both 3D-AOI and 3D-SPI have optimized conveyor systems, driven by step motors, in similar enclosures, enabling fast PCBA loading and unloading.
- The CoaXPress camera enables faster inspection.
- A newly developed high-speed mode and unique imaging system increase measurement and inspection speed by about 190% compared to previous machines.





Programming

Reduces set-up time, contributing to increased productivity

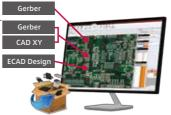
- Special BF2 software has a common user-interface for Saki's 3D SPI, AOI, and AXI systems.
- The software saves a complete 3D image of the whole PCBA, so the operator can create inspection data without using the physical board.



Creating programming data faster • Saki Self-Programming (SSP) Software

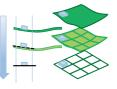
Saki's Self-Programming Function was developed on the concepts of Board less, Skill less, and Stress less.

Accurate libraries are automatically created for both SPI and AOI based on the database and BOM data associated with about 300,000 types of components.



Measurement and Inspection

Saki's unique Warpage Adjustment provides stable inspection for boards with large warpage such as flexible printed circuits.



Coplanarity inspection

In addition to inspecting each solder desposit, we inspect the relative variations in the BGA to increase the quality of small and fine-pitch components.



etects the difference betwee solder within the p

Maximum solder ball Minimum solder bal

SPC Function

Trend View

Trend View Monitors inspection results during automatic operation and calculates sample values in real time.

Through this function, the printed solder paste quality can be maintained and controlled for each board.

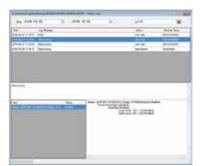
Past Board View

This function saves inspection results and measured values for one week. It enables you to search previously inspected boards from the saved data, sort them by placement data, reference, and component type, and primarily check the inspection results, measured values, failure types, and images of failures.

Inspection Data Verification

History Management System

The History Management System records the detailed data modification system in detail (who, what, when, where, why, and how)

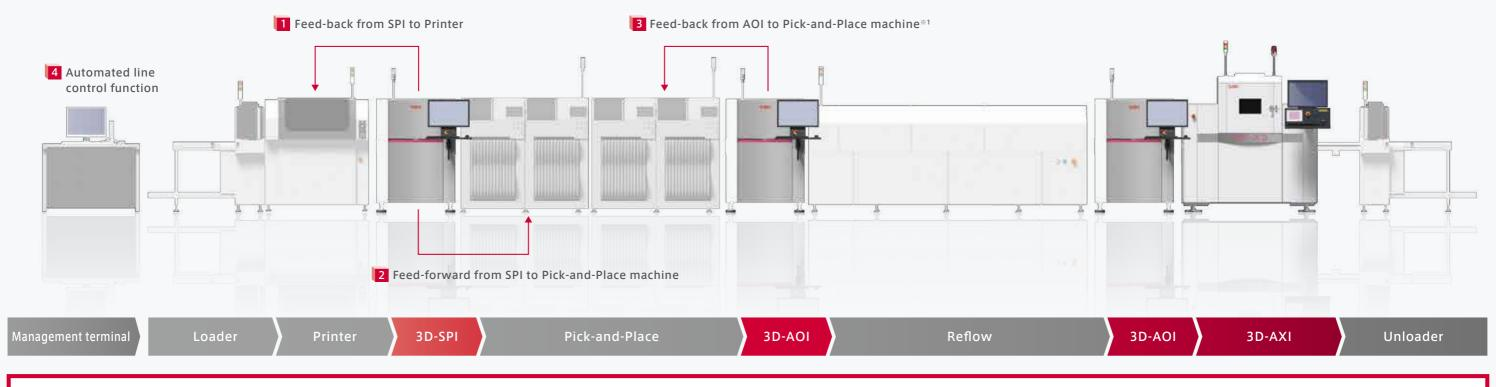


Golden & Silver Sample Check Function

Maintains inspection accuracy by checking machine status and inspection conditions before starting auto operation.

and Ministration	
1.101.425.02	URBS.
1 4 4 1 1 1 1 1 1 1 1 1 1 1 1 1 1 1 1 1	
VALIDATION RENULT WARS	
(anteres)	
and the local had	
n b Nie Peni Nie State (1995) - State (1995) Rie	
* 100 m 100 m	
VALIDATION REMART FAIL	
temper 423, 595	

Solution Saki's QUALITY DRIVEN Production Solution



Key Factor 3

Applied Technology

M2M Solution

Feed-back from SPI to Screen Printer.

Feeds back misalignment data and prevents print errors by automatically alerting the user when the stencil needs cleaning.

Correction of the print position

2 Feed-forward from SPI to Pick-and-Place machine

Measures the degree the printing position shifts to correct placement positioning. A NG board skip function improves efficiency, quality, and cost.


3 Feed-back from AOI to Pick-and-Place machine

Feeds back placement position and location data from AOI to pick-and-place and feeds forward data from SPI to improve quality and efficiency.

*1 factory installed option



NG board skip



4 Automated line control function Automates control of the assembly line to reduce rework and waste and increase throughput.

※1∼4 Saki partners with the leading PCB equipment manufacturers. Ask us which products we connect with

Options

BF2-Editor

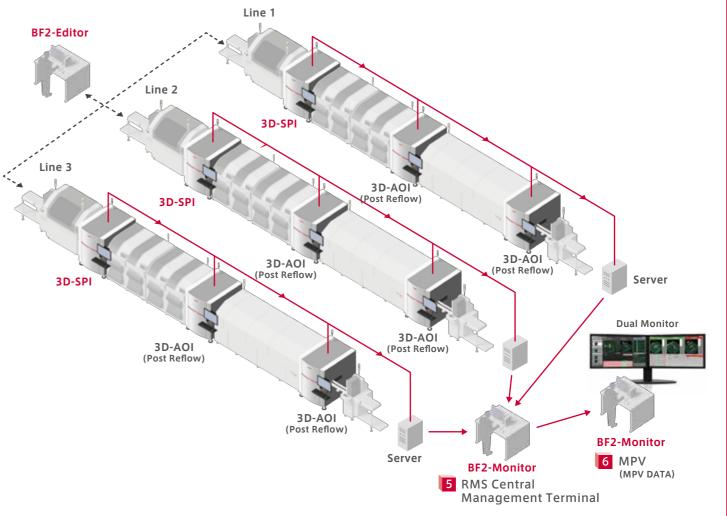
Create data and debug the process offline

BF2-Monitor (Offline verification terminal)

5 RMS (Remote Management System) Remotely control multiple BF2-Monitors with a single PC. Reduces assembly-floor personnel. Moreover, the production status of each device can be confirmed.

6 MPV (Multi Process View)

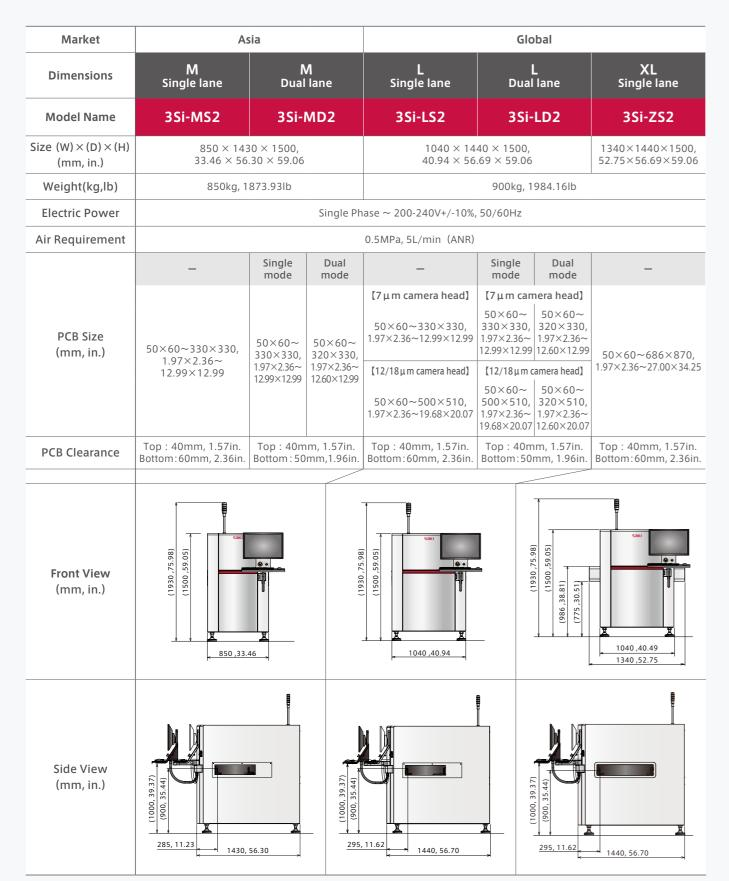
The BF2-Monitor shows the results of all inspection processes (SPI, pre-reflow, and post reflow) on one screen in real time for operator review, simplifying the verification process and making it less subject to error. It is also useful for analyzing the cause of a defective board.



Product

3Si Series Product Specifications

Dual-lane system can inspect 2 different PCBAs simultaneously



3Si Series Optical Unit Specifications

Wide selection of cameras based on various optical resolutions and speeds



Substantially improves inspection speed

Comparison between BF-3Si and 3Si-LS2 using an optical unit with 18µm resolution and PCB size 330x250mm(12.99x9.84in.).

